















DAYTIME NIGHTTIME WITH GATE











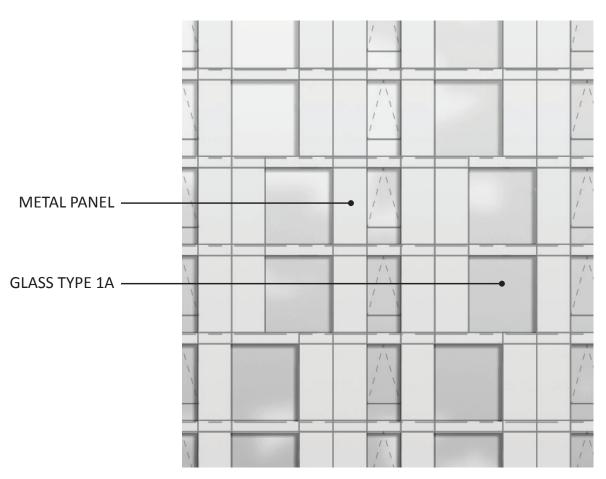




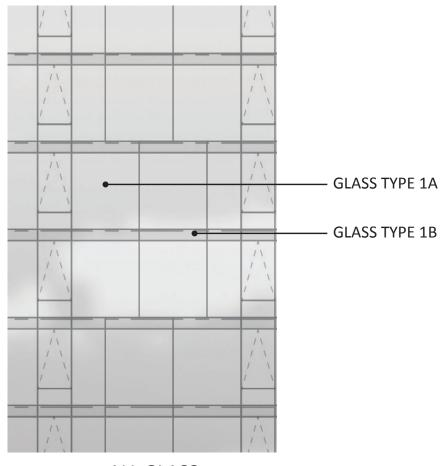









REPEATED MODULE: GLASS AND METAL PANEL



**ALL GLASS** 









- GLASS TYPE 1A – GLASS TYPE 1B – METAL PANEL - GLASS TYPE 2A

**ALL GLASS NICHES [FLOOR 1-6]** 

NICHES WITH BALCONIES [FLOOR 7-12]





















